### **Merton Council**

# Health and Wellbeing Board - Community sub-group Agenda

### Membership

#### Councillors:

Stephen Alambritis
James Blythe
Rob Clarke
Abi Fafolu
Dr Vasa Gnanapragam
Rebecca Lanning
Martin Miranda
Oonagh Moulton
Kalu Obuka
Mohan Sekeram
Eleanor Stringer
Dr Dagmar Zeuner

### Co-opted members:

### **Substitute Members:**

Date: Tuesday 4 August 2020

Time: 5.00 pm

Venue: This will be a virtual meeting and therefore will not take place in a

physical location, in accordance with s78 of the Coronvirus Act

2020.

This is a public meeting and attendance by the public is encouraged and welcomed. For more information about the agenda please contact or telephone.

All Press contacts: communications@merton.gov.uk, 020 8545 3181

# **Health and Wellbeing Board - Community sub-group Agenda**

### 4 August 2020

6 Presentation shown at the meeting

1 - 12

#### Note on declarations of interest

Members are advised to declare any Disclosable Pecuniary Interest in any matter to be considered at the meeting. If a pecuniary interest is declared they should withdraw from the meeting room during the whole of the consideration of that mater and must not participate in any vote on that matter. For further advice please speak with the Managing Director, South London Legal Partnership.

# Health & Wellbeing Board Community Sub-group

Page 1

# **Local Outbreak Control Plan**

Dr Dagmar Zeuner
Director of Public Health

4<sup>th</sup> August 2020







### Overview of outbreak control

- Accessible at https://www.merton.gov.uk/assets/Documents/Outbreak%20Control%20L BM%20Outbreak%20Control%20Plan%20for%20publication%20with%20forward%20290620%20(003)%20(002).pdf
- Describes how LBM works with Public Health England (London Coronavirus Resilience Cell = LCRC) and partners to minimise virus spread through joint up local outbreak management
- Complements NHS test and trace
- Part of national C19 policy to protect from C19 infections, prevent or flatten potential second wave while coming out of lock-down and restarting economic activity (Covid-19 Contain Framework: <a href="https://www.gov.uk/government/publications/containing-and-managing-local-coronavirus-covid-19-outbreaks/covid-19-contain-framework-a-guide-for-local-decision-makers">https://www.gov.uk/government/publications/containing-and-managing-local-coronavirus-covid-19-outbreaks/covid-19-contain-framework-a-guide-for-local-decision-makers</a>
- Timeline for enhanced response readiness: from now end of March 2021 (at least; covering high risk autumn/winter)

# Key steps and control measures

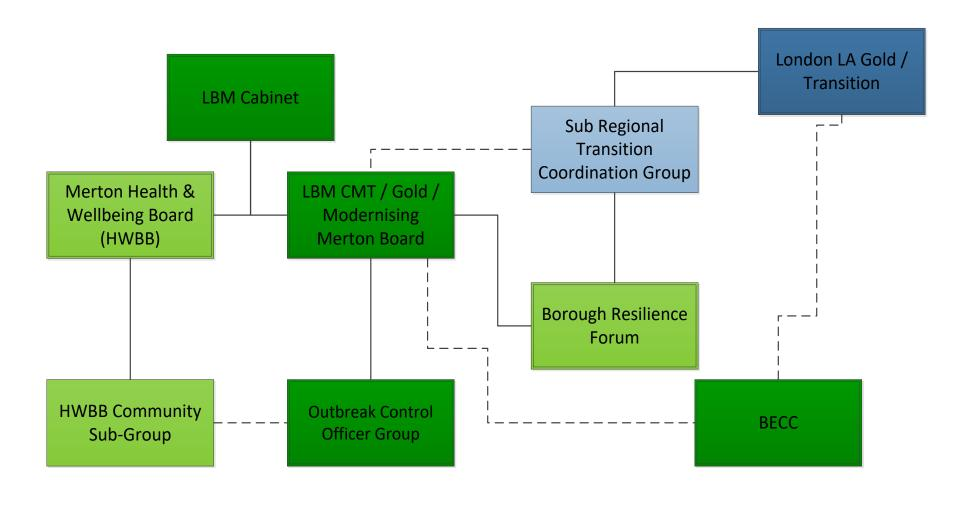
### **Key steps**

- Identification of high risk settings/communities, + refresh contacts (including mapping)
- Pro-active comms and engagement (especially re testing/Contact Testing)
- Surveillance (cases & contacts)
- Notification (mainly from LCRC; data)
- Risk assessment (mostly with LCRC) / Incident Management Team)
- Action plan

### **Control measures**

- Social distancing; hand washing; face coverings (generic)
- Self-isolation of individuals (+ support if required, ie community hub)
- Self-isolation of staff (+ support if service continuity issue)
- Infection Protection Control advice (+ support if required, ie PPE, cleaning)
- Enhanced testing (ie Mobile Testing Unit)
- Enhanced tracing/case finding (ie Environmental Health Officer visits)
- Closures / lock-downs (incl new legal powers)
- Communication

### **Local Outbreak Control Governance for Merton**



Number of lab confirmed positive cases reported to NHS Test and Trace Service

**Pillar 1 & 2** 

Source: PHE/Contact Tracing UTLA

Reporting frequency: Daily

Percent of pillar 2 tests that were positive over 14-day period: 18th - 31st July

0.3%

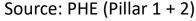
Number of cumulative positive confirmed cases uploaded to NHS test & trace system since 28<sup>th</sup> May: 2<sup>nd</sup> August

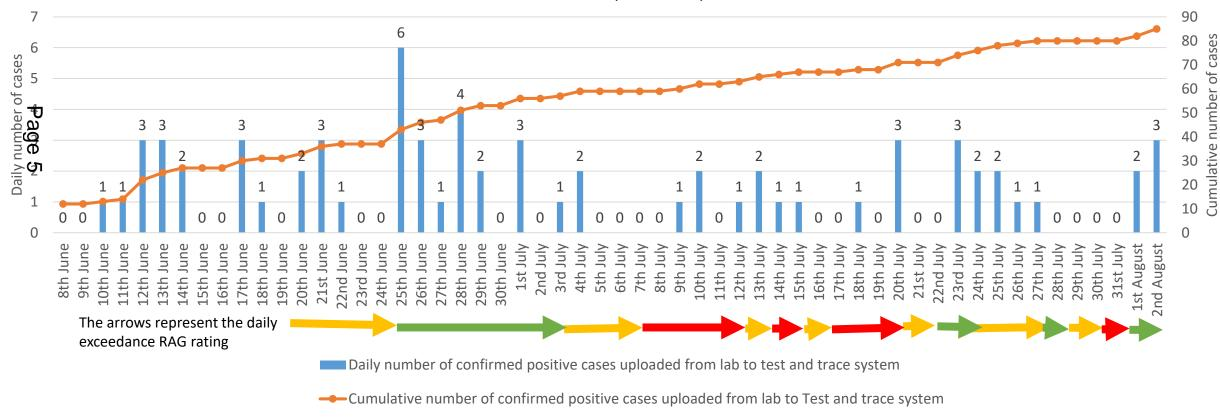
68

Proportion of cases uploaded to NHS test & trace service who successfully completed\*: 2<sup>nd</sup> August

**82**%

### Total number of confirmed positive cases among Merton residents reported to NHS test and trace system





Data before 8<sup>th</sup> June unavailable due to change in data definitions

<sup>\*</sup>cases either self-registered using the test and trace web-tool or have been called and provided information about their contacts

# Impact of COVID-19 in Merton

Dr Dagmar Zeuner
Director of Public Health

4<sup>th</sup> August 2020







### Number of deaths registered among Merton residents

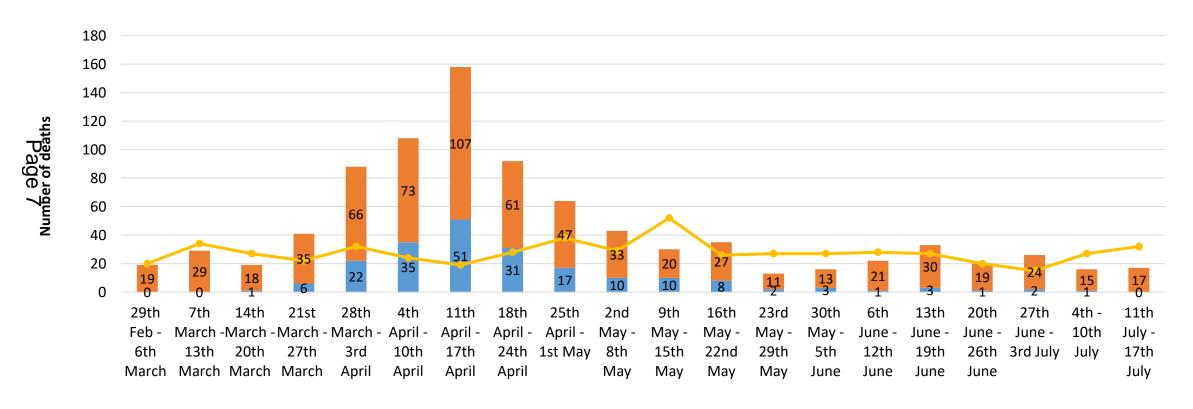
Source: ONS

Reporting frequency: Weekly (29.02.2020 – 17.07.2020)

Cumulative number of COVID related deaths registered in Merton (04.01.2020 – 17.07.2020)

204

### Number of deaths in Merton by week of registration



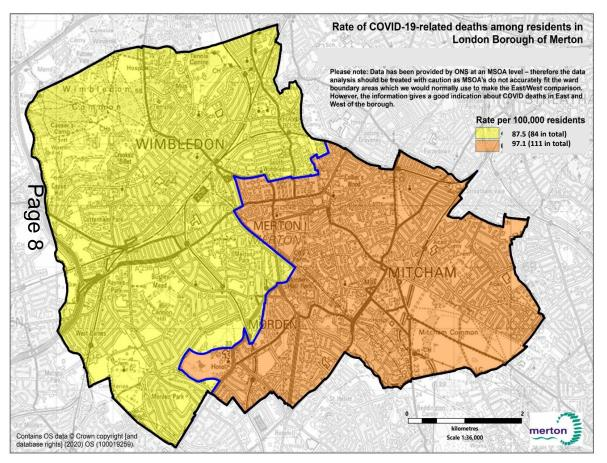
Week of death registration

COVID-19 deaths — Non COVID-19 deaths — Total number of deaths registered per equivalent week in 2019

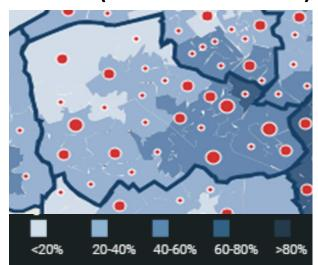
### **Covid-19 impact on Merton**

Rate of COVID 19 related deaths among residents in Merton between 1<sup>st</sup> March and 31<sup>st</sup> May

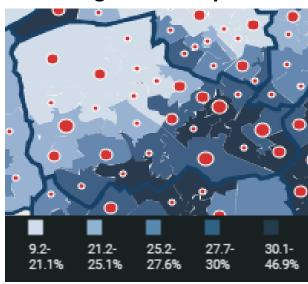
Relationship between COVID19 deaths and selected population characteristics



% BAME (all ethnic minorities)



% in high-risk occupations



Previous data released by ONS calculated that between 1<sup>st</sup> March and 17<sup>th</sup> April, the difference in death rate per 100,000 residents between East and West Merton was 17.7 however the difference is now 9.6.

Source: GLA. Covid-19 deaths mapping tool. <a href="https://data.london.gov.uk/dataset/covid-19-deaths-mapping-tool">https://data.london.gov.uk/dataset/covid-19-deaths-mapping-tool</a> (accessed 03.08.2020)

### **Disparities in COVID mortality**

Risk Factor	Increased risk of death
Age	People > 80 years with positive tests have x70 risk of death compared to those < 40 years. The majority of excess deaths observed in the period 20 March- 7 May compared to the same dates in previous years (75%) occurred in those aged 75 and over.
Sex	Working age males diagnosed with COVID-19 are twice as likely to die than females.
Black and Minority Ethnic (BAME)	People from BAME backgrounds are disproportionately affected by Covid-19. Not only deaths, but also rates of infection and hospital admission are increased compared to white people. The main underlying determinants are deprivation, high risk occupations, overcrowded housing, and increased prevalence of co-morbidities such as diabetes. Black males have x4.2 risk, and Bangladeshi/Pakistani males x3.5 risk of COVID-19-related death compared to White males. South Asian people are 20% more likely to die once admitted to hospital in the UK than white people. Other minority ethnic groups did not have a higher death rate in this study.
Deprivation	Age standardised death rates in the most deprived fifth of the England and Wales population were 2.3 times the rate in the least deprived fifth amongst males, and 2.4 times in females.
Commorbidity  O	Diabetes, hypertensive diseases, chronic kidney disease, COPD and dementia are more associated with COVID deaths than deaths from all causes. Diabetes was mentioned on 21% of death certificates where COVID was also listed. This proportion was higher in BAME groups being 43% in the Asian group and 45% in the Black group.
Occupation	Men working as security guards, transport workers, chefs, sales assistants, lower skilled workers in construction, and men and women working in social care all have significantly higher rates of death from COVID than the general population. Individuals from BAME groups are more likely to be working in many of these occupations. In London, nearly 50% of NHS and CCG staff come from a BAME group.
Housing density	Every 5% increase in the rate of overcrowding by LA (2011 census) is associated with 30 additional COVID deaths/100,000 population, after adjusting for age and sex but not other factors. In London, 30% of Bangladeshi households, 16% of Black African households, and 18% of Pakistani households have more residents than rooms compared with only 2% of white British households.
Care homes	May contribute >50% deaths caused directly or indirectly by the COVID-19 crisis.

#### References

PHE. Disparities in the risk and outcomes of COVID-19. <a href="https://assets.publishing.service.gov.uk/government/uploads/system/uploads/attachment\_data/file/891116/disparities\_review.pdf">https://assets.publishing.service.gov.uk/government/uploads/system/uploads/attachment\_data/file/891116/disparities\_review.pdf</a> [accessed 11 June 202] ONS. Coronavirus (COVID-19) related deaths by ethnic group<a href="https://www.ons.gov.uk/peoplepopulationandcommunity/birthsdeathsandmarriages/deaths/articles/coronavirus">https://www.ons.gov.uk/peoplepopulationandcommunity/birthsdeathsandmarriages/deaths/articles/coronavirus</a>
Harrison EM. Ethnicity and Outcomes from COVID-19: The ISARIC CCP-UK Prospective Observational Cohort Study of Hospitalised Patients. <a href="https://dx.doi.org/10.2139/ssrn.3618215">https://dx.doi.org/10.2139/ssrn.3618215</a>
PHE. Beyond the data: Understanding the impact of COVID-19 on BAME groups. <a href="https://bit.ly/beyond-the-data">https://bit.ly/beyond-the-data</a>

Inside Housing. <a href="https://www.insidehousing.co.uk/insight/insight/the-housing-pandemic-four-graphs-showing-the-link-between-covid-19-deaths-and-the-housing-crisis-66562">https://www.insidehousing.co.uk/insight/insight/the-housing-pandemic-four-graphs-showing-the-link-between-covid-19-deaths-and-the-housing-crisis-66562</a>
William Laing. <a href="https://www.laingbuissonnews.com/care-markets-content/news/care-home-deaths-from-covid-19-could-reach-26000-in-england-by-end-of-may-says-laing/">https://www.laingbuissonnews.com/care-markets-content/news/care-home-deaths-from-covid-19-could-reach-26000-in-england-by-end-of-may-says-laing/</a>

# Covid 19 impact – HWBB outline work programme

### **Better understanding of Covid-19 impact**

• Further data analysis, using JSNA (Joint Strategic Needs Assessment) refresh, including indirect COVID health impact (focus on health inequalities); with South West London CCG/ Merton Health and Care Together board: health service data analysis

### Lived experience

- Qualitative action research & engagement with local voluntary sector & community (ABCD asset based approach); complementing existing engagement structures, including Health Watch
- Focus on BAME, age/dementia/carers, learning difficulties/autism, other (tbc)

### Immediate protection of most vulnerable

- Bespoke & trusted communication and engagement about outbreak control
- Bespoke prevention programmes (Covid-fit; pre-habilitation, flu immunisation; mental health & wellbeing), working with SWL CCG and Merton Health and Care Together board

### Medium/longer-term action to mitigate impact /reduce inequalities

- Safe, fair, and green recovery for Merton people and Merton as a healthy place
- Focus on wider determinants, hand-in-hand with holistic integrated health and care services (in line with priorities of Health and Wellbeing Strategy and Local Health and Care Plan)

### **CORONAVIRUS SUPPORT**

### **How can I volunteer?**

If you are able to volunteer, or know anyone that wants to volunteer, please contact the volunteertaskforce at **volunteer@mvsc.co.uk** 

## How do I get help?

If a person requires help, you can ask them to email **help@mvsc.co.uk** or call **020 8685 2272** between the hours of 10am and 4pm, Monday to Friday







This page is intentionally left blank